KENNEDY SPACE CENTER AUTISM AWARENESS GUIDE

for the

FOR GUESTS WITH COGNITIVE DISABILITIES INCLUDING AUTISM SPECTRUM DISORDER



VISITOR COMPLEX

0



TABLE OF CONTENTS

Location	Page:
About this Guide	2
Preparing for Your Visit	3
Important General Information	4-5
Lost Person Help	6
Entrance	7
Information	8
Heroes & Legends featuring the U.S. Astronaut Hall of Fame®	9-10
Dine With An Astronaut	11-12
Rocket Garden	13
Children's Playdome	14
Nature and Technology	15
Journey to Mars: Explorers Wanted	16
Universe Theater	17
IMAX [®] Theater	18
Space Shuttle Atlantis [®]	19-22
Shuttle Launch Experience®	23-24
Kennedy Space Center Bus Tours	25
Apollo/Saturn V Center	26-27
Restaurants and Food Service	28-29
Index	30-33
Further Information	34

FOR MORE INFORMATION, VISIT KennedySpaceCenter.com

f @KennedySpaceCenterVisitorComplex 😏 @ExploreSpaceKSC 🖸 KennedySpaceCenter 🖗 KSCVC 🕞 ExploreSpaceKSC





ABOUT THIS GUIDE

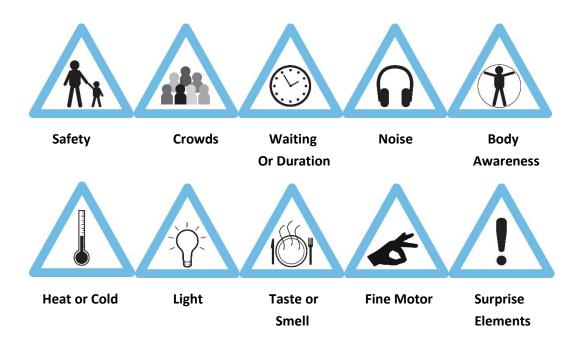
The information in this guide has been prepared by Autism Double-Checked in order to assist parents, or caregivers, of visitors with ASD when visiting Kennedy Space Center Visitor Complex.

The objective, throughout, is to give advance information about sensory, and other, issues that may need extra consideration for visitors with ASD. The Guide gives information about the nature of these issues and some possible guidance for how to handle them.

Due to the wide variety of issues that may arise for individuals with ASD, such guidance is general in nature. If you encounter something that is not covered in this guide, please seek the help of a Kennedy Space Center Visitor Complex crewmember.

Throughout the visitor complex, you will see signs with the Sensory Advisory Triangle.

Each Advisory Triangle is cross-referred to its section within this Guide.



FOR MORE INFORMATION, VISIT KennedySpaceCenter.com

f @KennedySpaceCenterVisitorComplex 😏 @ExploreSpaceKSC 🖸 KennedySpaceCenter 🖗 KSCVC 🕟 ExploreSpaceKSC





PREPARING FOR YOUR VISIT

Visit kennedyspacececenter.com to download and use the Social Story for visitors.





Crowds. In general terms, crowding is not a big problem at the visitor complex and may not be an issue for many visitors with ASD. This guidance is given for visitors who have a very low tolerance of crowds.

Noise and Light. Rocket launches are loud. Launches may be viewed from as close as 2 miles or as far as 8 miles, approximately. (Light is only a factor for nighttime launches).

Heat or Cold.

Smell or Taste.

September and late January are the least visited months.

At any time of year, launch days are busy and may be better avoided. Visit our website kennedyspacecenter.com and click on the tab for information about upcoming launches.

Visitors may wish to utilize noise-cancelling headphones for launch days. Dark glasses (if tolerated) may be helpful for night launches. Alternatively, visitors may choose to visit on a day without a launch.

November to February is the coolest season.

Please see later section for guidance on food service. Visitors with allergies or complex dietary restrictions should review that section and, if nothing suitable is identified, should bring their own food and beverage.

All visitors, regardless of ability should wear comfortable footwear. Do not forget water and sunscreen.

FOR MORE INFORMATION, VISIT KennedySpaceCenter.com

f @KennedySpaceCenterVisitorComplex 😏 @ExploreSpaceKSC 🖸 KennedySpaceCenter 🦻 KSCVC 🕟 ExploreSpaceKSC





IMPORTANT GENERAL INFORMATION



Waiting or Duration. For visitors who easily become fatigued.

Noise. Levels at some of the presentations and exhibits can be loud.

Proceed to the Information center (just outside the entrance). There are strollers and wheelchairs available for rent. Strollers are permitted in all parts of the visitor complex that have wheelchair access.

Proceed to Information (just outside the entrance) and request the use of the KSC SmartGuide.

The KSC SmartGuide has jacks for the use of headphones. Visitors who already have their own headphones are advised to use them since they are familiar.

Visitors with noise sensitivity, should bring noise cancelling headphones if they are familiar with them in other circumstances.

Light. Many areas feature strong spotlighting in an otherwise darkened area.

Heat. Outside temperatures vary between warm and very hot.

Indoor areas are all air conditioned and the prevailing temperature is set to a level that is comfortable to visitors that do not have heat or cold sensitivity. Parents or caregivers are advised to check each area beforehand. Visitors with light sensitivity should use dark glasses if they are familiar with them in other circumstances.

When inside buildings, it may help to have extra clothing layers for individuals who are sensitive to cold. For individuals who are sensitive to heat, they may need their lightest possible clothing

FOR MORE INFORMATION, VISIT KennedySpaceCenter.com

f @KennedySpaceCenterVisitorComplex 😏 @ExploreSpaceKSC 🖸 KennedySpaceCenter 🦻 KSCVC 🕟 ExploreSpaceKSC



5



Waiting or Duration. Visitors who may become highly engaged with a particular exhibit /attraction may require considerable extra time. There are many things that a visitor may find very engaging. The following are very approximate guidelines of the time required for visitors who do not have this challenge:

Space Shuttle Atlantis®	1.5 hours
Shuttle Launch Experience®	30 minutes
3D space film in IMAX [®] Theater	1 hour (timed presentation, should not need extra time)
Journey to Mars: Explorers Wanted	30 minutes
Kennedy Space Center Bus Tour and the Apollo/Saturn V Center	2 hours
Dine With An Astronaut 75 min	utes (timed event, should not need extra time)
Heroes & Legends	45 minutes
U.S. Astronaut Hall of Fame [®]	15 minutes



Quiet Rooms. Quiet Rooms are available for calming a visitor who has become overstimulated or overwhelmed. In Space Shuttle Atlantis[®], there is a Quiet Room located in the Seat Mockup Room on the bottom floor by the Shuttle Launch Experience[®].



Safety. Project Life Saver [™] has coverage at the visitor complex.

SafetyNet by LoJack [™] does not have coverage at the visitor complex.

For other services, check with your provider.

FOR MORE INFORMATION, VISIT KennedySpaceCenter.com





LOST PERSON HELP



- If a family member gets lost, locate a crewmember and ask them to request an "ALL RADIOS" announcement so that all crewmembers who have a radio may assist in searching.
- When the first security officer arrives, give them as much information as possible including; gender, age, race, clothing being worn, last known location, direction of travel if known, and communication abilities (verbal/non-verbal/understands verbal communication).
- It is recommended that you have a recent photo available on your mobile device so that you can share that with the security team.
- Ask the security officer to escort you to the Information center or the main exit, whichever is nearer, and stay there. This will enable the security team to locate you as soon as possible once your family member has been located.
- If you utilize an RF or GPS tracking system, inform the security officer of this, contact your service provider and ask them to cooperate with the visitor complex staff.

FOR MORE INFORMATION, VISIT KennedySpaceCenter.com





ENTRANCE





Crowds. Kennedy Space Center Visitor Complex opens at 9 am each day. By that time, there is a crowd waiting for admission.


Noise. At opening time, the United States National Anthem is played over loudspeakers.

Arrive after 9:15 am.

Arrive after 9:15 am.

FOR MORE INFORMATION, VISIT KennedySpaceCenter.com


f @KennedySpaceCenterVisitorComplex 😏 @ExploreSpaceKSC 🖸 KennedySpaceCenter 🦻 KSCVC 🕟 ExploreSpaceKSC





INFORMATION

0





Waiting or Duration.

Noise.

Request stroller or wheelchair rental.

Request the KSC SmartGuide rental and, if needed, noise cancelling headphones may be brought from home.

* Please visit Information to pick up a Guest Accessibility Pass. This service does not provide immediate or priority attraction/bus-boarding access.

FOR MORE INFORMATION, VISIT KennedySpaceCenter.com

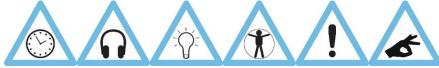
f @KennedySpaceCenterVisitorComplex У @ExploreSpaceKSC 🖸 KennedySpaceCenter 🦻 KSCVC 🗈 ExploreSpaceKSC 🗧





HEROES & LEGENDS FEATURING THE U.S. ASTRONAUT HALL OF FAME® PRESENTED BY BOEING®





Waiting or Duration. Entrance to the building is via two multi-media presentations. They are offered at frequent intervals.

The two presentations last for about 15 minutes, combined.

Noise. Soundtrack can be very loud.

Visitors needing a shorter wait time may ask to enter the building via lower level.

It is possible to exit the presentation early. If an early departure may be necessary, select a position near the doors available for exit.

Visitors who are noise sensitive may need a family member to check noise levels in one presentation before entering the next one offered.

Visitors who are noise sensitive may wish to utilize the KSC SmartGuide.

Light. The second presentation is in 3D and requires 3D glasses for best viewing.

Visitors who cannot tolerate wearing 3D glasses may not fully enjoy this presentation.

FOR MORE INFORMATION, VISIT KennedySpaceCenter.com

f @KennedySpaceCenterVisitorComplex 😏 @ExploreSpaceKSC 🖸 KennedySpaceCenter 🦻 KSCVC 🕟 ExploreSpaceKSC



This presentation utilizes overhead strobe lighting for a short period of time.

Body Awareness. The movie presentation includes shots that can be disorienting for some. These are strong enough to create the impression of motion.

Surprise Elements. Some scenes in the movie presentation are dramatic and surprising.

During the presentation some strong gusts of air may surprise.

Fine Motor. A number of interactive exhibits operate with touch screen technology.

Visitors who are sensitive to this type of lighting may wish to avoid this exhibit.

Visitors who have challenges with body awareness may wish to avoid the presentation.

Visitors who are easily startled may wish to avoid this presentation or be prepared to leave early, if needed.

Visitors who are easily startled may wish to avoid this presentation.

Visitors who may become engrossed should allow extra time.

FOR MORE INFORMATION, VISIT KennedySpaceCenter.com

f @KennedySpaceCenterVisitorComplex 😏 @ExploreSpaceKSC 🖸 KennedySpaceCenter 🦗 KSCVC 🕟 ExploreSpaceKSC 10





DINE WITH AN ASTRONAUT



Please also see section on Restaurants and Food Service.



Waiting or Duration. Presentation lasts approximately 75 minutes.

Call ahead for reserved seating on the perimeter of the room so as to allow for easy exit without disturbing others. Call the Reservations department at (855) 413-2146.

With reserved seating, wait until the presentation begins before occupying seats.

Food is served from a buffet. When first opened for service there may be long lines.

Ask a food service attendant to tell you when the buffet is about to open so that you can be in the line early on.

FOR MORE INFORMATION, VISIT KennedySpaceCenter.com

f @KennedySpaceCenterVisitorComplex У @ExploreSpaceKSC 🖸 KennedySpaceCenter 🖓 KSÇVC 🕒 ExploreSpaceKSC 11



10



Crowds. Seating is at large tables on a first come first served basis.

Noise. Presentation is delivered via microphone, speaker, and multiple screens.

Smell or Taste. The buffet offers a variety of selections and many gluten-free and other allergen-free foods are available.

Light. Some parts of this area have strong spotlighting/lighting contrasts.

FOR MORE INFORMATION, VISIT KennedySpaceCenter.com

f @KennedySpaceCenterVisitorComplex 🎐 @ExploreSpaceKSC 🖸 KennedySpaceCenter 🖗 KSCVC 💽 ExploreSpaceKSC





ROCKET GARDEN





Noise. Commentary is by means of loudspeakers.

Heat or Cold. The Rocket Garden is an outdoor area.

Visitors who are noise sensitive should utilize the KSC SmartGuide.

Visitors who are sensitive to heat may wish to avoid this particularly during summer months.

13

FOR MORE INFORMATION, VISIT KennedySpaceCenter.com

f @KennedySpaceCenterVisitorComplex 😏 @ExploreSpaceKSC 🖸 KennedySpaceCenter 🖗 KSCVC 💽 ExploreSpaceKSC





CHILDREN'S PLAYDOME





Body Awareness. This is a jungle gym/maze style attraction.

Visitors may benefit from familiarization with a similar facility near home before visiting the visitor complex.

FOR MORE INFORMATION, VISIT KennedySpaceCenter.com

f @KennedySpaceCenterVisitorComplex 🎔 @ExploreSpaceKSC 🖸 KennedySpaceCenter 🖗 KSCVC 🕞 ExploreSpaceKSC 14



.0



This area may be suitable for calming down if

overstimulated elsewhere.

NATURE AND TECHNOLOGY



Crowds. This hall is less crowded than other areas.

Noise. This area is quieter than other areas.

Light. Lighting is more subtle than in other areas.

FOR MORE INFORMATION, VISIT KennedySpaceCenter.com

f @KennedySpaceCenterVisitorComplex y @ExploreSpaceKSC 🖸 KennedySpaceCenter ρ KSCVC 🕞 ExploreSpaceKSC 15





JOURNEY TO MARS: EXPLORERS WANTED





Noise. Live presentations are delivered via microphone and speakers.

Fine Motor. A number of interactive exhibits require good fine motor skills and/or hand-to-eye coordination.

Visitors who are noise sensitive should utilize noise-cancelling headphones.

Visitors who may become frustrated because of difficulties with these skills should avoid these exhibits.

Visitors who may become engrossed should allow extra time.

FOR MORE INFORMATION, VISIT KennedySpaceCenter.com

f @KennedySpaceCenterVisitorComplex У @ExploreSpaceKSC 🖸 KennedySpaceCenter 🖗 KSCVC 🕞 ExploreSpaceKSC 16





UNIVERSE THEATER



*Note this theater also includes Mission Status Briefings, Astronaut Encounter and Eyes on the Universe: NASA's Space Telescopes.



Noise. Live presentations are delivered via microphone and speakers.


Light. The Eyes on the Universe: NASA's Space Telescopes presentation is in 3D and requires 3D glasses for best viewing. Visitors who are noise sensitive should utilize noise-cancelling headphones.

Visitors who cannot tolerate wearing 3D glasses may not fully enjoy this presentation.

17


FOR MORE INFORMATION, VISIT KennedySpaceCenter.com

f @KennedySpaceCenterVisitorComplex 😏 @ExploreSpaceKSC 🖸 KennedySpaceCenter 🖗 KSÇVC 💽 ExploreSpaceKSC





IMAX[®] THEATER





Waiting or Duration. Presentations are at set times.

Duration is approximately 1 hour.

Crowds. The theater holds approximately 400 people and is frequently filled.

Noise. Soundtrack can be loud.

Light. The presentation is in 3D and requires 3D glasses for best viewing.

Surprise Elements. IMAX is a very large-screen format and the movie presentation is dramatic.

Check for start times in order to avoid waiting.

You may need to be there 15 minutes before the presentation begins in order to obtain seating near an exit.

Leave early if attention span becomes a problem.

The last show of the day is usually the most crowded. The earlier shows each day are usually less crowded.

Visitors who are noise sensitive should check noise levels before deciding whether to stay.

Visitors who cannot tolerate wearing 3D glasses may not fully enjoy this presentation.

Visitors who are easily startled should either avoid this presentation or be prepared to leave early, if needed.

FOR MORE INFORMATION, VISIT KennedySpaceCenter.com

f @KennedySpaceCenterVisitorComplex 😏 @ExploreSpaceKSC 🖸 KennedySpaceCenter 🦗 KSCVC 💽 ExploreSpaceKSC





SPACE SHUTTLE ATLANTIS® ENTRANCE





Waiting or Duration. Entrance Space Shuttle Atlantis is via a movie presentation. It is offered at frequent intervals.

The movie presentation lasts for about 5 minutes.

Crowds. The movie presentation can become crowded.

Noise. Soundtrack to the movie presentation is loud.

Body Awareness. The movie presentation includes shots that can be disorienting for some. These occur towards the end of the show.

Visitors who cannot wait for the next presentation should ask to enter the building via the gift shop on the lower level.

Visitors who cannot wait through the presentation should position themselves near an exit.

Visitors that have problems with crowds should position themselves near an exit.

Visitors who are noise sensitive should utilize the KSC SmartGuide.

Visitors who have challenges with body awareness may wish to avoid the presentation.

FOR MORE INFORMATION, VISIT KennedySpaceCenter.com

f @KennedySpaceCenterVisitorComplex 😏 @ExploreSpaceKSC 🖸 KennedySpaceCenter 🦻 KSCVC 🕟 ExploreSpaceKSC



SPACE SHUTTLE ATLANTIS® INTERIOR

#JoinTheJourney





Light. Some parts of this area have strong spotlighting/lighting contrasts.

Fine Motor. A number of exhibits in the area require fine motor skills or hand-to-eye coordination or both.

Body Awareness. The Space Walk Simulator requires the ability to readily distinguish left from right.

Parents or caregivers are advised to check the area beforehand. Visitors with light sensitivity should use dark glasses if they are familiar with them in other circumstances.

Visitors who may become frustrated because of difficulties with these skills should avoid these exhibits.

Visitors who may become engrossed should allow extra time.

Visitors who may become frustrated because of difficulties with this skill should avoid this exhibit.

Visitors who may become engrossed should allow extra time.

FOR MORE INFORMATION, VISIT KennedySpaceCenter.com

.20





INTERNATIONAL SPACE STATION CLIMBING STRUCTURE





Crowds. This exhibit is a scaled model and can become crowded if a number of visitors enter at the same time.

Body Awareness. The mock-up has some very tight spaces.

The exit to the exhibit is a transparent tube and is located 2 floors above the ground.

Parents or caregivers are advised to assess whether crowding might be an issue for the visitor.

Visitors who have problems with enclosed spaces should avoid this exhibit.

Visitors who have anxiety about heights should avoid this exhibit.

FOR MORE INFORMATION, VISIT KennedySpaceCenter.com

f @KennedySpaceCenterVisitorComplex 😏 @ExploreSpaceKSC 🖸 KennedySpaceCenter 🖗 KSCVC 🕟 ExploreSpaceKSC 21





RE-ENTRY SLIDE



Noise and Surprise Elements. Within the "approach" section, there is a foot-activated switch which triggers a simulated double sonic boom.

Body Awareness. This section has a slide, angled at 23 degrees. Use of the slide is supervised but only 1 visitor at a time is allowed on the slide. Safe use of the slide requires a legs-crossed, arms-crossed position. Parents and caregivers should be careful to help visitors for whom this might be disturbing to avoid this trigger.

Visitors who cannot assume the correct position and then take the slide unaccompanied should avoid this. It is possible to have 1 parent or caregiver at the top of the slide and 1 at the bottom, when needed.

ASTRONAUT TRAINING SIMULATORS



Fine Motor. The exhibits in the area require fine
motor skills or hand-to-eye coordination or both.Visitors who may become frustrated because of
difficulties with these skills should avoid these
exhibits.Surprise Elements. Some scenes in the simulators
have sudden moves, turns, and noises.Visitors who are easily startled may wish to
avoid this presentation.Body Awareness. The simulator requires the
ability to readily distinguish left from right.Visitors who may become frustrated because of
difficulties with this skill should avoid this
exhibit.

Visitors who may become engrossed should allow extra time.

FOR MORE INFORMATION, VISIT KennedySpaceCenter.com





SHUTTLE LAUNCH EXPERIENCE®





Crowds. This is a popular attraction. Prior to entering, each visitor is required to stand on their own "spot". Each spot corresponds to a seat inside the simulator.

Noise. This simulation is loud.

Visitors who do not deal with crowds may need extra assistance to cope with this "boarding" process.

Parents or caregivers should view a "launch" from the viewing gallery in order to determine suitability.

Visitors who are sensitive to noise may need to use noise-cancelling headphones.

Light. A flash photograph is generally taken at the entrance to the Shuttle Launch Experience.

Visitors who are sensitive to light should request that no photograph is taken.

FOR MORE INFORMATION, VISIT KennedySpaceCenter.com

f @KennedySpaceCenterVisitorComplex 😏 @ExploreSpaceKSC 🖸 KennedySpaceCenter 🖗 KSCVC 🕞 ExploreSpaceKSC

23





Body Awareness. The launch experience has considerable vibration.

Visitors who are sensitive to vibration should avoid this or have a parent or caregiver try it first and then ask for a "ride swap" (the visitor gets the next turn after the trial).

The experience requires that the seats tilt back. Although the actual angle is less, it is designed to give the impression of being tilted at 90 degrees.

Part of the simulation involves changes to the seat back to give the impression of G-forces.

Surprise Elements. Towards the end of the experience, there is a sudden change of movement which can result in a jolt.

Visitors who have issues with tilting back to this extent should either avoid this experience or look for opportunities to practice reclining at steep angles before their visit.

Visitors who have challenges with body awareness should avoid the Shuttle Launch Experience.

Visitors who are easily startled should avoid the Shuttle Launch Experience.

FOR MORE INFORMATION, VISIT KennedySpaceCenter.com

f @KennedySpaceCenterVisitorComplex У @ExploreSpaceKSC 🖸 KennedySpaceCenter 🖗 KSCVC 🕞 ExploreSpaceKSC 24





KENNEDY SPACE CENTER BUS TOURS





Crowds. The tour shows the launch sites and transfers to the Apollo/Saturn V Center via 57-seater buses. These are very modern and comfortable.

Visitors who have challenges in dealing with crowds may find these buses too crowded and should request transfer in a mini-van. Call reservations 14 days prior to your visit if you wish to request mini-van transfers.

FOR MORE INFORMATION, VISIT KennedySpaceCenter.com

f @KennedySpaceCenterVisitorComplex У @ExploreSpaceKSC 🖸 KennedySpaceCenter 🖗 KSCVC 🗈 ExploreSpaceKSC 25





APOLLO/SATURN // CENTER





Waiting or Duration. Entrance to the Apollo/Saturn V Center is via a movie presentation. It is offered at frequent intervals.

The movie presentation lasts for about 5 minutes.

Visitors who cannot wait for the next presentation should ask to enter the building without waiting for the movie presentation.

Visitors who cannot wait through the presentation should position themselves near an exit.

Crowds. The movie presentation can become crowded.

Visitors that have problems with crowds should position themselves near an exit.

FOR MORE INFORMATION, VISIT KennedySpaceCenter.com

f @KennedySpaceCenterVisitorComplex У @ExploreSpaceKSC 🖸 KennedySpaceCenter 🦗 KSCVC 🗈 ExploreSpaceKSC 26



Noise. Soundtrack to the movie presentation is loud.

Light. Some parts of the Apollo/Saturn V Center have strong spotlighting/lighting contrasts.

Body Awareness. The movie presentation includes shots that can be disorienting for some. These occur towards the end of the show.

Visitors who are noise sensitive should utilize the KSC SmartGuide.

Parents or caregivers are advised to check the area beforehand. Visitors with light sensitivity should use dark glasses if they are familiar with them in other circumstances.

If any of the above challenges need to be avoided, ask to enter via the gift shop.

Visitors who have challenges with body awareness may wish to avoid the presentation.

FOR MORE INFORMATION, VISIT KennedySpaceCenter.com

f @KennedySpaceCenterVisitorComplex 💆 @ExploreSpaceKSC 🖸 KennedySpaceCenter 🦻 KSCVC 🗈 ExploreSpaceKSC 27



(a -



RESTAURANTS AND FOOD SERVICE

Establishment	Indoor or	Service	Service Type	Seating	Cuisine	Seating	Lighting	Sound
	Outdoor	Hours		Туре		Capacity		
Dine With An Astronaut	Indoor	12:00 pm	Buffet	Table	Varied	480	Flourescent	Voice via
		to 1:30 pm					LED	speakers
Rocket Garden Café	Outdoor	9:00 am	Table	Table	Egg sandwiches,	140	Natural	Light
(Breakfast)		to 11:00 am	Service		yogurt parfaits etc.			Music
Rocket Garden Café	Outdoor	11:30 am	Table	Table	American fusion: flatbread	140	Natural	Light
(Lunch)		to 3:00 pm	Service		pizza, fish tacos, salads,			Music
					pulled pork sandwiches etc.			
Moon Rock Café	Indoor and	11:00 am	Carry Out	Table	American: pizza, hamburgers,	140	Natural and	Other guests -
	Outdoor	to 5:00 pm			chicken fingers, salads		Flourescent	conversationa
Rocket Fuel	Outdoor	8:30 am	Food Truck	Benches	Snacks, coffee		Natural	
		to 6:30 pm	Carry Out	nearby				
Milky Way	Outdoor	11:30 am	Carry Out	Tables	Ice cream, space dots,		Natural	Loud
		to 6:00 pm		nearby	slurpees			Music
Orbit Café	Indoor and		Carry Out	Table	American: pizza, hamburgers,	350	Natural and	•
	Outdoor	to 4:00 pm			chicken fingers, salads		Flourescent	conversationa
Red Rock Grill	Outdoor	11:30 am	Carry Out	Table	American: Hotdogs,		Natural	Loud
		to 6:00 pm			french fries, other classics			Music

General Information

*Please note that hours of operations vary depending on park hours.

FOR MORE INFORMATION, VISIT KennedySpaceCenter.com

f @KennedySpaceCenterVisitorComplex 🎐 @ExploreSpaceKSC 🖸 KennedySpaceCenter 🖗 KSCVC 🕞 ExploreSpaceKSC .28





Special Dietary Information

Establishment	Wheat/	Casein/	Soy-free	Vegetarian	Kosher
	gluten-free	dairy-free			
Dine With an Astronaut	Always	On Request	Always	Always	On Request*
	Available		Available	Available	Limited Options
Rocket Garden Café	Always	Not	Always	Always	Limited
(Breakfast)	Available	Available	Available	Available	Options
Rocket Garden Café	Always	Not	Always	Always	Limited
(Lunch)	Available	Available	Available	Available	Options
Moon Rock Café	On Request	Not	On Request	Always	Limited
		Available		Available	Options
Rocket Fuel	Always	Not	Always	Always	Limited
	Available	Available	Available	Available	Options
Milky Way	Not	Always	Not	Not	Always
	Available	Available	Available	Available	Available
Orbit Café	On Request	Not	On Request	Always	Limited
		Available		Available	Options
Red Rock Grill	On Request	Not	Not	On Request	Limited
		Available	Available	Limited Options	Options

*Call one week ahead

FOR MORE INFORMATION, VISIT KennedySpaceCenter.com

🕈 @KennedySpaceCenterVisitorComplex 😏 @ExploreSpaceKSC 🖸 KennedySpaceCenter 🖗 KSCVC 🕞 ExploreSpaceKSC



INDEX OF ADVISORIES

Advisories for the following sensory issues are located as follows:



Safety

.....

Important General InformationPage 4-5Lost Person HelpPage 6



Crowds

Preparing for Your Visit	Page 3
Important General Information	Page 4-5
Entrance	Page 7
Dine With An Astronaut	Page 11-12
Nature and Technology	Page 15
IMAX [®] Theater	Page 18
Space Shuttle Atlantis®	
Entrance	Page 19
International Space Station	
Climbing Structure	Page 21
Shuttle Launch Experience®	Page 23
Kennedy Space Center Bus Tours	Page 25
Apollo/Saturn V Center	Page 26-27

FOR MORE INFORMATION, VISIT KennedySpaceCenter.com

f @KennedySpaceCenterVisitorComplex 😏 @ExploreSpaceKSC 🖸 KennedySpaceCenter 🦗 KSCVC 💽 ExploreSpaceKSC





0

Waiting or Duration

Important General Information	Page 4-5
Information	Page 8
Heroes & Legends	Page 9-10
Dine With An Astronaut	Page 11-12
IMAX [®] Theater	Page 18
Space Shuttle Atlantis®	
Entrance	Page 19
Apollo/Saturn V Center	Page 26-27



Noise

Preparing for Your Visit	Page 3
Important General Information	Page 4-5
Entrance	Page 7
Information	Page 8
Heroes & Legends	Page 9-10
Dine With An Astronaut	Page 11-12
Rocket Garden	Page 13
Nature and Technology	Page 15
Journey to Mars: Explorers Wanted	Page 16
Universe Theater	Page 17
IMAX [®] Theater	Page 18
Space Shuttle Atlantis®	
Entrance	Page 19
Re-Entry Slide	Page 22

FOR MORE INFORMATION, VISIT KennedySpaceCenter.com

f @KennedySpaceCenterVisitorComplex 😏 @ExploreSpaceKSC 🖸 KennedySpaceCenter 🦻 KSCVC 🕞 ExploreSpaceKSC 32

.



	Shuttle Launch Experience®	Page 23-24
	Apollo/Saturn V Center	Page 26-27
T		
Body Awareness	Heroes & Legends	Page 9-10
	Children's Play Dome	Page 14
	Space Shuttle Atlantis [®]	
	Entrance	Page 19
	Interior	Page 20
	International Space Station Climbing Structure	Page 21
	Re-Entry Slide	Page 22
	Astronaut Training Simulators	Page 22
	Shuttle Launch Experience®	Page 23-24
	Apollo/Saturn V Center	Page 26-27



Heat or Cold

Preparing for Your Visit	Page 3
Important General Information	Page 4-5
Rocket Garden	Page 13



Light

Important General Information	Page 4-5
Heroes & Legends	Page 9-10
Nature and Technology	Page 15

FOR MORE INFORMATION, VISIT KennedySpaceCenter.com



(a .



Universe Theater	Page 17
IMAX [®] Theater	Page 18
Space Shuttle Atlantis [®]	
Interior	Page 20
Shuttle Launch Experience®	Page 23-24
Apollo/Saturn V Center	Page 26-27



Taste or Smell

Preparing for Your Visit	Page 3
Dine With An Astronaut	Page 11-12
Restaurants and Food Service	Page 28-29



Fine Motor	Heroes & Legends	Page 9-10
	Journey to Mars: Explorers Wanted	Page 16
	Space Shuttle Atlantis®	
	Interior	Page 20
\wedge	Astronaut Training Simulators	Page 22
Surprise Elements	Heroes & Legends	Page 9-10
	IMAX Theater	Page 18
	Space Shuttle Atlantis®	
	Re-Entry Slide	Page 22
	Astronaut Training Simulators	Page 22
	Shuttle Launch Experience®	Page 23-24

FOR MORE INFORMATION, VISIT KennedySpaceCenter.com

f @KennedySpaceCenterVisitorComplex 🍠 @ExploreSpaceKSC 🖸 KennedySpaceCenter 🖗 KSCVC 🕞 ExploreSpaceK34





FOR FURTHER INFORMATION

Further information about the Autism Double-Checked program can be obtained from:

Autism Double-Checked LLC 156 Seaside Avenue, Suite 250 Stamford, CT 06902 Web: www.AutismChecked.com Email: Info@AutismChecked.com Phone: (203) 750-0000

This Guide has been prepared in order to give as much information as possible so that parents or caregivers can provide the added assistance that visitors with ASD may require. If, during a visit, you should encounter a sensory challenge that has not been addressed, please contact Autism Double-Checked, as above, and let us know of any suggested additional inclusions.

FOR MORE INFORMATION, VISIT KennedySpaceCenter.com

f @KennedySpaceCenterVisitorComplex У @ExploreSpaceKSC 🖸 KennedySpaceCenter 🖗 KSCVC 🗈 ExploreSpaceKSC 35